
The Annual Quality Assurance Report (AQAR) 2017-18

Submitted to National Assessment and Accreditation Council (NAAC)



Gandhi Institute of Technology and Management (GITAM)

(Estd. u/s 3 of the UGĆ Act, 1956) Accredited by NAAC With 'A+' Grade Gandhinagar Campus, Rushikonda, Visakhapatnam-530 045, A.P., India

The Annual Quality Assurance Report (AQAR) of the IQAC

All NAAC accredited institutions will submit an annual self-reviewed progress report to NAAC, through its IQAC. The report is to detail the tangible results achieved in key areas, specifically identified by the institutional IQAC at the beginning of the academic year. The AQAR will detail the results of the perspective plan worked out by the IQAC. (Note: The AQAR period would be the Academic Year. For example, July 1, 2012 to June 30, 2013)

I. Details of the Institution	I					
.1 Name of the Institution	GANDHI INSTITUTE OF TECHNOLOGY AND MANAGEMENT (GITAM) - Deemed to be University					
1.2 Address Line 1	Gandhinagar					
Address Line 2	Rushikonda					
City/Town	Visakhapatnam					
State	Andhra Pradesh					
Pin Code	530045					
Institution e-mail address	registrar@gitam.edu					
Contact Nos.	0891-2840 501, 2795 311					
Name of the Head of the Institution	Prof. M. S. Prasada Rao					
Tel. No. with STD Code:	0891-2840202					
Mobile:	8096241234					

 Name of the IQAC Co-ordinator:

 Mobile:
 94409 45789

 IQAC e-mail address:
 director_iqac@gitam.edu

 1.3 NAAC Track ID (For ex. MHCOGN 18879)
 APUNGN10164

 1.4 NAAC Executive Committee No. & Date: (For Example EC/32/A&A/143 dated 3-5-2004. This EC no. is available in the right corner- bottom
 EC(SC)/23/A&A/8.2 dated 28-03-2017

1.5 Website address:

Web-link of the AQAR:

of your institution's Accreditation Certificate)

http://iqac.gitam.edu/images/AQAR-2017-18.pdf

www.gitam.edu

Prof. P V Nageswara Rao

For ex. http://www.ladykeanecollege.edu.in/AQAR2012-13.doc

1.6 Accreditation Details

ſ	Sl. No.	Cycle	Grade	CGPA	Year of Accreditation	Validity Period
	1	1 st Cycle	Α	3.20	2011	5 years (up to 15-9-2016)
	2	2 nd Cycle	A ⁺	3.53	2017	5 years (up to 22-3-2022)

1.7 Date of Establishment of IQAC :

DD/MM/YYYY

10/08/2009

1.8 AQAR for the year (for example 2010-11)

2017-18		

1.9 Details of the previous year's AQAR submitted to NAAC after the latest Assessment and Accreditation by NAAC ((for example AQAR 2010-11submitted to NAAC on 12-10-2011)

- i. AQAR 2016-17 submitted to NAAC, Bengaluru on 22.12.2018
- ii. AQAR 2015-16 submitted to NAAC, Bengaluru on 07-02-2017
- iii. AQAR 2014-15 submitted to NAAC, Bengaluru on 09-04-2016

1.10 Institutional Status

University	State Central Deemed 🗸 Private
Affiliated College	Yes No X
Constituent College	Yes No 🗸
Autonomous college of UGC	Yes No 🖌
Regulatory Agency approved	Institution Yes 🖌 No
(eg. AICTE, BCI, MCI, PO	CI, NCI)
Type of Institution Co-educ	vation Men Women
Urban	✓ Rural Tribal
Financial Status Grant	-in-aid UGC 2(f) UGC 12B \checkmark
Grant-ir	a-aid + Self Financing Totally Self-financing
1.11 Type of Faculty/Programme	
Arts Science	e 🖌 Commerce 🖌 Law 🖌 PEI (Phys Edu)
TEI (Edu) 🗌 Enginee	ring 🖌 Health Science 🖌 Management 🗸
Others (Specify)	. Pharmacy, Humanities, Architecture
1.12 Name of the Affiliating Univ	versity (for the Colleges) NA

1.13 Special status conferred by Central/ State Government-- UGC/CSIR/DST/DBT/ICMR etc

Autonomy by State/Central Govt. / University	✓ (Category I graded autonomy by UGC-MHRD)
University with Potential for Excellence	UGC-CPE
DST Star Scheme	UGC-CE
UGC-Special Assistance Programme	DST-FIST ✓
UGC-Innovative PG programmes	Any other (<i>Specify</i>) TEQIP PHASE II
UGC-COP Programmes	
2. IQAC Composition and Activit	ies
2.1 No. of Teachers	8
2.2 No. of Administrative/Technical staff	5
2.3 No. of students	0
2.4 No. of Management representatives	1
2.5 No. of Alumni	2
2. 6 No. of any other stakeholder and	0
community representatives	
2.7 No. of Employers/ Industrialists	1
2.8 No. of other External Experts	0
2.9 Total No. of members	17
2.10 No. of IQAC meetings held	06
2.11 No. of meetings with various stakeholders:	No. 10 Faculty 6
Non-Teaching Staff Students 1	Alumni 3 Others 1

2.12 Has IQAC received any funding from UGC during the year? Yes \bigvee No \checkmark

If yes, mention the amount

2.13 Seminars and Conferences (only quality related)

(i) No. of Seminars/Conferences/ Workshops/Symposia organized by the IQAC

Total Nos.	04	International	0	National	0	State	0	Institution Level	04
(ii) Themes	Impr	roving the resea roving TLP throu iculum refinem	ugh IC	Т	e Orga	anisation	1		

2.14 Significant Activities and contributions made by IQAC

- ISO 9001:2015 survival audit was done by the ISO team from TUV-SUD, South Asia Pvt. Ltd. for Quality Management and the surveillance report was satisfactory.
- The IQAC has submitted necessary data for the NIRF 2018 rankings and University achieved 89th Rank under Overall category in NIRF 2017.
- 3. The IQAC submitted necessary data for UI Green Metric ranking 2017
- 4. The IQAC has submitted the data for Times Higher Education Rankings 2018.
- 5. GITAM accorded with MHRD Category-I status by UGC-MHRD.
- 6. IQAC contributed in preparing documents and provided the necessary data for Institute of Eminence, UGC.
- 2.15 Plan of Action by IQAC/Outcome

The plan of action chalked out by the IQAC in the beginning of the year towards quality enhancement and the outcome achieved by the end of the year *

Plan of Action	Achievements
 To start PG programmes in Engineering- M.Tech Cyber Security and Forensics. 	The University successfully started PG programmes in Cybersecurity and Data Science with good number of students.
2. To offer MBA in FinTech	The course MBA (Fin-Tech) was started successfully
3. To offer programmes in Gandhian Philosopy.	The course M.A. English was started successfully.

4. Conduct of Academic Audit for the year 2016-17	The University has received all the ISO certifications as per the requirements.
5. To opt for International Rankings	The University received 1001+ rank in Times Higher Education ranking and 415 th Rank in UI Greenmetric.

* Attach the Academic Calendar of the year as Annexure.

2.15 Whether the AQAR was placed in statutory body	Yes 🗸 No 🗌
Management 🖌 Syndicate	Any other body
Provide the details of the action taken	
The AOAP was placed before the Board of ma	nagament & IOAC advisory m

The AQAR was placed before the Board of management & IQAC advisory meeting for approval. The Board of Management appreciated the efforts of IQAC.

Part – B Criterion – I

I. Curricular Aspects

Level of the Programme	Number of existing Programmes	Number of programmes added during the year	Number of self-financing programmes	Number of value added / Career Oriented programmes
Ph.D.	21		21	0
PG	58	06	64	0
UG	44	10	54	0
PG Diploma	9		09	0
Advanced Diploma				
Diploma	7		07	0
Certificate	30		30	08
Others (M.Phil./Int.	21	01	22	0
B.Tech+ M.Tech)				
Total	190	17	207	03
Interdisciplinary	0			
Innovative	2			

1.1 Details about Academic Programmes

1.2 (i) Flexibility of the Curriculum: CBCS/Core/Elective option / Open options

- a) CBCS from 2015-16 Batch
- b) Sophomore Elective system

(ii) Pattern of programmes:

Pattern	Number of programmes
Semester	106
Trimester	12
Annual	03

1.3 Feedback from stakeholders* (On all aspects)	Alumni	\checkmark	Parents	\checkmark	Employers	\checkmark	Students	\checkmark	
Mode of feedback :	Online	\checkmark	Manual		Co-operating	g scho	ools (for Pl	EI)	

*Please provide an analysis of the feedback in the Annexure

- 1.4 Whether there is any revision/update of regulation or syllabi, if yes, mention their salient aspects.
 - CBCS has been implemented
 - Syllabus is thoroughly revised in all most all the courses including the latest advancements.
 - Introduction of Departmental workshops.
 - Introduction of Open Electives such as Foreign languages, Engineering Projects in Community Service, etc.,
 - Introduction of acceleration of course work.
- 1.5 Any new Department/Centre introduced during the year. If yes, give details.
 - Institute of Nursing to offer M.Sc (nursing)
 - M.Arch at School of Architecture, Visakhapatnam
 - ♦ M.Tech (CS & IC), Institute of Technology, Visakhapatnam
 - B.Sc (Maths, Stat, Comp.Sci.), B.Sc (Biochem, BioTech, Microbiology) at Institute of Science, Visakhapatnam.
 - M.Sc (Data Science), at Institute of Science, Visakhapatnam.
 - ♦ M.Tech (CAD ME) at School of Technology, Hyderabad
 - Scom (Hons.-ACCA), BBA, BBA-CIMA at Hyderabad Business School.
 - Sc. (Phys, Chem, Maths) at School of Sciences, Hyderabad
 - ✤ B.Pharm, School of Pharmacy, Hyderabad
 - ✤ B.Arch, School of Architecture, Hyderabad
 - ✤ BBA, Integrated MBA at BSMS, Bengaluru

Criterion – II

535

2. Teaching, Learning and Evaluation

2.1 Total No. of permanent faculty

Total	Asst. Professors	Associate Professors	Professors	Others
1228	901	176	151	

2.2 No. of permanent faculty with Ph.D.

2.3 No. of Faculty Positions Recruited (R) and Vacant (V) during the year

As Profe		Assoc Profe		Profe	ssors	Oth	ners	To	tal
R	V	R	V	R	V	R	V	R	V
72	10	35	20	10	5	0	0	115	35

2.4 No. of Guest and Visiting faculty and Temporary faculty 54

--

18

2.5 Faculty participation in conferences and symposia:

No. of Faculty	International level	National level	State level
Attended Seminars/	84	390	4
Presented papers	78	40	5
Resource Persons	80	250	15

2.6 Innovative processes adopted by the institution in Teaching and Learning:

- a. Smart boards in class rooms are installed in effort to ease and enhance the teaching and learning experience
- b. MOOCS courses are encouraged among the faculty and students.
- c. The University has provided a facility called HPC that helps the students and faculty to perform massive computing research jobs related to Market / Finance Predictions, Block chain algorithms, Environmental predictions, Computational chemistry, Bio-informatics etc.,
- d. A private cloud has been established to cater to the needs of the teacher, research and students.

2.7 Total No. of actual teaching days during this academic year



2.8 Examination/ Evaluation Reforms initiated by the Institution (for example: Open Book Examination, Bar Coding, Double Valuation, Photocopy, Online Multiple Choice Questions)

- Subject/paper wise Chief Examiners are appointed to monitor Spot Valuation process.
- Payment of examination fee and submission of examination applications, preparation of gallies, hall tickets, scanning of bar coded answer books, online transfer of continuous evaluation marks, processing and tabulation of results, printing of Grade Cards and Provisional Certificate cum Memorandum of Grades (PCMG), etc., are all computerized.

- All Certificates are issued on pre-printed stationery with several security features such as Penetrating Ink, HR Border, UV Printing, Rainbow Printing, Water Mark, COPY Pantograph, Micro Line, Nano Printing, Opaque Text, Endorsement Number, Gold Foil, A4 Size on 110 GSM Luc Key parchment paper, A4 Size on 230 GSM Textured Paper.
- Mobile alert system introduced for results announcement of the candidate.
- 2.9 No. of faculty members involved in curriculum restructuring/revision/syllabus development as member of Board of Study/Faculty/Curriculum Development workshop 520
- 2.10 Average percentage of attendance of students

85-90%

2.11 Course/Programme wise distribution of pass percentage :

Visakhapatnam Campus:

Sl No	Program	BRANCH	APPEARE D	% Of DISTINCTION	% Of FIRST CLASS	% Of II CLASS	% of PASS CLASS	Over All % PASS
1	B.Tech	BIOTECH	29	65.52	24.14	3.45	0.00	93.10
2	B.Tech	CIVIL	191	19.37	37.70	27.23	5.24	89.53
3	B.Tech	CSE	650	37.38	40.00	16.31	0.62	94.31
4	B.Tech	EC-5	2	0.00	0.00	0.00	0.00	0.00
5	B.Tech	ECE	581	33.56	42.34	16.52	0.69	93.12
6	B.Tech	EEE	221	28.51	41.63	20.81	0.90	91.86
7	B.Tech	EIE	7	42.86	28.57	28.57	0.00	100.00
8	B.Tech	IE	3	33.33	33.33	33.33	0.00	100.00
9	B.Tech	IT	169	16.57	35.50	38.46	2.96	93.49
10	B.Tech	MECH	255	49.02	38.04	9.80	0.00	96.86
11	M.Tech	CADCAM	4	100.00	0.00	0.00	0.00	100.00
12	M.Tech	CST	19	42.11	57.89	0.00	0.00	100.00
13	M.Tech	DSS	11	90.91	9.09	0.00	0.00	100.00
14	M.Tech	ES	4	75.00	25.00	0.00	0.00	100.00
15	M.Tech	FPT	1	100.00	0.00	0.00	0.00	100.00
16	M.Tech	IEM	6	83.33	16.67	0.00	0.00	100.00
17	M.Tech	MD	14	64.29	21.43	0.00	0.00	85.71
18	M.Tech	PSA	8	100.00	0.00	0.00	0.00	100.00
19	M.Tech	SEDM	25	40.00	24.00	4.00	4.00	72.00
20	M.Tech	VLSI	14	57.14	28.57	0.00	0.00	85.71
21	BCOM	BCOM	66	9.09	66.67	24.24	0.00	100.00
22	BBA	BA	26	57.69	38.46	0.00	0.00	96.15
23	BBA		82	15.85	52.44	18.29	2.44	89.02
24	BBA	МА	45	0.00	91.11	2.22	0.00	93.33
25	MBA		175	5.71	63.43	21.71	0.00	90.86
26	MBA	CMU	20	0.00	45.00	15.00	0.00	60.00
27	MHRM		8	12.50	37.50	12.50	0.00	62.50
28	IMBA		50	6.00	24.00	32.00	16.00	78.00

29	BA	SS	14	14.29	64.29	14.29	0.00	92.86
30	MA	APS	9	33.33	55.56	11.11	0.00	100.00
30	BCA		45	17.78	48.89	20.00	2.22	88.89
31	BEM		13	53.85	30.77	7.69	0.00	92.31
31	M.Sc.	AC	3	66.67	33.33	0.00	0.00	100.00
32	M.Sc.	AM	6	50.00	16.67	0.00	0.00	66.67
32	M.Sc.	BI	3	100.00	0.00	0.00	0.00	100.00
33	M.Sc.	BIOCHEMIS TRY	10	60.00	40.00	0.00	0.00	100.00
33	M.Sc.	BIOTECHNO LOGY	26	19.23	76.92	3.85	0.00	100.00
34	M.Sc.	ELS	7	14.29	71.43	14.29	0.00	100.00
34	M.Sc.	ES	6	50.00	50.00	0.00	0.00	100.00
35	M.Sc.	FST	19	73.68	26.32	0.00	0.00	100.00
35	M.Sc.	MB	24	33.33	66.67	0.00	0.00	100.00
36	M.Sc.	OC	3	33.33	33.33	33.33	0.00	100.00
36	M.Sc.	РНҮ	11	63.64	36.36	0.00	0.00	100.00
37	MCA		19	21.05	42.11	26.32	0.00	89.47
37	IMSC	ВТ	12	41.67	33.33	16.67	0.00	91.67
38	B.Pharmacy		83	43.37	33.73	15.66	0.00	92.77
38	M.Pharmacy	PAQA	12	91.67	0.00	0.00	0.00	91.67
39	M.Pharmacy	PHARMACE UTICS	5	100.00	0.00	0.00	0.00	100.00
39	M.Pharmacy	PHARMACO LOGY	2	100.00	0.00	0.00	0.00	100.00
40	B.Architecture		59	5.08	37.29	44.07	6.78	93.22

Hyderabad Campus (Off campus):

Sl No	Program	BRANCH	APPEARED	% Of DISTINCTION	% Of FIRST CLASS	% Of II CLASS	% of PASS CLASS	Over All % PASS
1	B.Tech	AER	13	30.77	23.08	15.38	0.00	69.23
2	B.Tech	CIVIL	35	17.14	45.71	20.00	0.00	82.86
3	B.Tech	CSE	571	23.64	40.98	25.04	1.40	91.07
4	B.Tech	ECE	390	19.49	36.92	32.05	1.03	89.49
5	B.Tech	EEE	21	19.05	47.62	23.81	0.00	90.48
6	B.Tech	MECH	161	12.42	39.75	36.02	1.24	89.44
7	M.Tech	CST	4	75.00	0.00	0.00	0.00	75.00
8	M.Tech	DSS	3	66.67	33.33	0.00	0.00	100.00
9	M.Tech	PSA	3	66.67	33.33	0.00	0.00	100.00
10	M.Tech	VLSI	2	100.00	0.00	0.00	0.00	100.00
11	MBA		58	22.41	53.45	6.90	1.72	84.48

Bengaluru Campus (off campus):

Sl No	Program	BRANCH	APPEARED	% Of DISTINCTION	% Of FIRST CLASS	% Of II CLASS	% of PASS CLASS	Over All % PASS
1	B.Tech	CIVIL	22	27.27	18.18	27.27	4.55	77.27

2	B.Tech	CSE	74	22.97	37.84	27.03	0.00	87.84
3	B.Tech	ECE	128	21.09	35.94	28.91	1.56	87.50
4	B.Tech	EEE	10	30.00	60.00	10.00	0.00	100.00
5	B.Tech	MECH	82	12.20	45.12	37.80	0.00	95.12
6	MBA		22	9.09	54.55	36.36	0.00	100.00

2.12 How does IQAC Contribute/Monitor/Evaluate the Teaching & Learning processes:

The IQAC continuously monitors the quality of teaching learning process by way of conducting Academic staff appraisal process at the end of every academic year. The periodic reports submitted by the IQAC to the Institutional Heads and the review meetings conducted regularly helped the university significantly to monitor the progress and to initiate the kind of measures that can be taken to improve the quality of teaching and learning process.

An online feedback mechanism is developed to collect the student feedback on faculty

2.13 Initiatives undertaken towards faculty development

Faculty / Staff Development Programmes	Number of faculty benefitted
Refresher courses	421
UGC – Faculty Improvement Programme	
HRD programmes	
Orientation programmes	32
Faculty exchange programme	
Staff training conducted by the university	86
Staff training conducted by other institutions	142
Summer / Winter schools, Workshops, etc.	280
Others	40

2.14 Details of Administrative and Technical staff

Category	Number of Permanent Employees	Number of Vacant Positions	Number of permanent positions filled during the Year	Number of positions filled temporarily
Administrative Staff	292	26	180	0
Technical Staff	882	57	42	0

Criterion – III

3. Research, Consultancy and Extension

- 3.1 Initiatives of the IQAC in Sensitizing/Promoting Research Climate in the institution
 - 1. Sensitization programmes by experts for the benefit of researchers on the importance of impact factor and citation index.
 - 2. Orientation programme on writing technical papers/articles in journals
 - 3. Provision of analytics of the publications from varies databases to the Heads of the Institutes.
 - 4. Research forum is organized on every second and fourth Saturday to further reinforce the research culture.

	Completed	Ongoing	Sanctioned	Submitted
Number	70	125	18	84
Outlay in Rs. Lakhs	836.72	3145.24	466.53	3795.45

3.2 Details regarding major projects

3.3 Details regarding minor projects

	Completed	Ongoing	Sanctioned	Submitted
Number	17	Nil	Nil	Nil
Outlay in Rs. Lakhs	41.40	Nil	Nil	Nil

3.4 Details on research publications

	International	National	Others
Peer Review Journals	592	158	
Non-Peer Review Journals	40	06	
e-Journals	08	04	
Conference proceedings	70	48	

3.5 Details on Impact factor of publications:

Range Average 0-4.6

3

h-index 12 Nos. in SCOPUS

490

3.6 Research funds sanctioned and received from various funding agencies, industry and other organisations

Nature of the Project	Duration	Name of the	Total grant Sanctioned	Received (`in lakhs)
	Year	funding Agency	(`in lakhs)	(III Iukiis)
		DST	363.19	140.25
	2017-18	UGC-DAE-CSR	18.07	3.74
Major projects		AYUSH	23.19	9.40
		ICMR	24.24	8.08
		DBT	8.00	6.00
		BRNS	29.84	0.00

Minor Projects		2017-18				0.00		0.00
Interdisciplinary Projects								
Industry sponsored								
Projects sponsored by the								
University/ College								
Students research project (other than compulsory by the University								
Any other(Specify)					4	((52		
Total					4	66.53		167.47
3.7 No. of books published	li)W	ith ISBN No	. 17	C	Chapters in E	dited Bo	poks 23	
		ithout ISBN						
3.8 No. of University Depa	artment	s receiving f	unds froi	n				
	UGC-	SAP	CA	S	DS	Γ-FIST	C	17
	DPE				DB	T Scher	me/funds C	91
3.9 For colleges	Auton	omy	CF	РЕ 🔽	DB	T Star S	Scheme	
	INSPI	RE	CE		Any	y Other	(specify)	
							L	
3.10 Revenue generated th	rough c	consultancy	52	.65 Lakh	S			
3.11 No. of conferences		Level	Inter	national	National	State	University	College
S.11 1(0. 01 contenences		Number		07	29			
organized by the Institu	ution	Sponsoring	GI	GITAM & GITAM				
		agencies	othe		& others			
3.12 No. of faculty served as experts, chairpersons or resource persons 250								
3.13 No. of collaborations International 4 National 13 Any other 1								
3.14 No. of linkages created during this year 21								
3.15 Total budget for resea			L					
From Funding agency	925.8	5 Fro	m Manag	gement o	f University/	College	97.82	7
Total	1023.	67						
•								

3.16 No. of patents received this year

Type of Patent		Number
National	Applied	02
National	Granted	06
International	Applied	0
International	Granted	02
Commonoiolicad	Applied	0
Commercialised	Granted	0

3.17 No. of research awards/ recognitions received by faculty and research fellows Of the institute in the year

Total	International	National	State	University	Dist	College
38	04	14	05	15		

450

3.18 No. of faculty from the Institution who are Ph. D. Guides and students reg

gistered under them	1138

3.19 No. of Ph.D. awarded by faculty from the Institution

3.20 No. of Research scholars receiving the Fellowships (Newly enrolled + existing ones)

	JRF-	26	SRF-	01	Project Fellows-	16	Any other-	08
--	------	----	------	----	-------------------------	----	------------	----


3.21 No. of students Participated in NSS events:

	University level	1945	State level	15
	National level	25	International level	0
3.22 No. of students participated in NCC events:			-	
	University level	112	State level	1
	National level	1	International level	0
3.23 No. of Awards won in NSS:				
	University level	38	State level	02
	National level	01	International level	0
3.24 No. of Awards won in NCC:				
	University level	10	State level	02
	National level	01	International level	0

80

J

3.25 No. of Extension activities organized



3.26 Major Activities during the year in the sphere of extension activities and Institutional Social Responsibility

The NSS/NCC wing of GITAM has organised various programmes like Massive plantation, Swatchhta Pakhwada, Rashtriya Ekta diwas and Rashtriya Ekta Saptha, Ozone rally, International coastal cleanup campaign,Pulse polio programmes etc., as part of social responsibility

Criterion – IV 4. Infrastructure and Learning Resources

4.1 Details of increase in infrastructure facilities:

Facilities	Existing	Newly created	Source of Fund	Total
Campus area	255.33		University resources	255.33
Class rooms	401	32	University resources	433
Laboratories	289	10	University resources	299
Seminar Halls	35	5	University resources	40
No. of important equipments purchased (\geq 1-0 lakh) during the current year.	336	41	University/UGC/DST resources	377
Value of the equipment purchased during the year (Rs. in Lakhs)	2649.83	223.02	University/UGC/DST resources	2872.85
Others(Computers& equipment)	7360		University resources	
Hostel for Men	7	1		8
Hostel for Women	5	0		5

4.2 Computerization of administration and library

All administrative activities are computerized.

4.3 Library services:

	Existing		Newl	ly added	Total	
	No.	Value	No.	Value	No.	Value
Text Books	255611	111029391	5201	4931874	260812	115961265
Reference Books	74446	79602327	1953	4496061	76399	84098388
e-Books	3110091	365688	Renewed		3110091	365688
Journals	1034	8344490	732	6486916	1766	14831406
e-Journals	8130	5035488	Renewed		8130	5035488
CD & Video	2764	607200	1274	382200	4038	989400

4.4 Technology up gradation (overall)

	Total Computers	Computer Labs	Internet	Browsing Centres	Computer Centres	Office	Depart- ments	Others
Existing	6960	66	2930 MBPS	03	03	62	68	
Added	300	05	1000 MBPS	01	0			
Total	7260	71	3930 MBPS	04	03	62	68	

- 4.5 Computer, Internet access, training to teachers and students and any other programme for technology upgradation (Networking, e-Governance etc.)
 - 1. Implementation of G-Learn system, an Intelligent Educational System (IES), oriented towards the Internet has been supporting both sides of the teaching-learning process. All these functions and tasks are paper-less, leading to a significant cut in the paper quantity required to be procured by the University and the students.
 - 2. University-wide e-governance programme that is being developed in improving administrative efficiency, while cutting down paper usage.
- 4.6 Amount spent on maintenance in lakhs :

i) ICT	223.06
ii) Campus Infrastructure and facilities	990.79
iii) Equipments	260.05
iv) Others	852.27
	[]
Total :	2326.17

Criterion – V

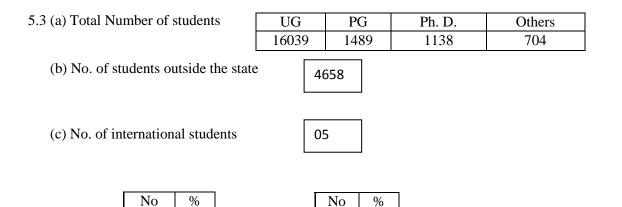
5. Student Support and Progression

5.1 Contribution of IQAC in enhancing awareness about Student Support Services

- 1. Involvement of the officers of the student support services during induction programmes.
- 2. Publishing the information of student support services in the handbook.
- 3. Posting the information on the University website.

5.2 Efforts made by the institution for tracking the progression

The institutional heads track the progression of the students in academics throughout the year. The same is conveyed to the heads of departments in regular meetings for the follow up action. Heads of the departments also identify the slow learners and design remedial classes to be conducted after the class hours by the faculty. Apart from these classes, expert lectures are regularly organized. The Counsellors periodically analyse the progress of the students in academic and extracurricular activities.



			Last Yea	r					This Yea	r	
General	SC	ST	OBC	Physically Challenged	Total	General	SC	ST	OBC	Physically Challenged	Total
3457	156	38	1586	01	5238	4112	176	56	1821	5	6170
Ľ	Demand	l ratic	1:12	Dropout	% :<19	%		•		•	

5733

31.4

Dropout % :<1%

Women

5.4 Details of student support mechanism for coaching for competitive examinations (If any)

Several programmes are regularly conducted for personality development and improving communication and soft skills of the students. Coaching classes are conducted for GRE, GATE, Civil services and other competitive examinations with the help of senior faculty and experts from outside agencies. Interaction meetings are organized with experts from reputed academic and research organizations for career planning and development.

The University has set up an exclusive training centre to give training in GRE/TOFEL/CAT to the aspiring students by external agencies.

Conduct of coaching classes for the aspirants of Civil services through centre for Gandhian studies.

No. of students beneficiaries

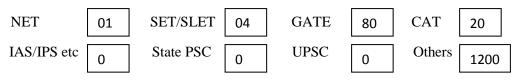
Men

12499

68.6

1940

5.5 No. of students qualified in these examinations



5.6 Details of student counselling and career guidance

Distinguished persons from premier institutions and executives from industry majors often interact with students which help them to emulate good examples of leadership. In addition, incubation centres are established to develop students into successful entrepreneurs.

Placement officers are posted in all institutions to provide career guidance to the students. The Placement Cells gather information about industries and companies which offer jobs in various specializations of the students. The Placement Cells also organize pre-placement training, mock-interviews and provide guidance to students to boldly face placement interviews. As a result of several proactive measures taken by the Placement Cells, the University has been able to achieve near 100 percent placements in almost all the programmes in multinational and other reputed organizations in the country and abroad.

For personal counselling the university adopts a mentor and mentee system, where for every 15 to 20 students a teacher acts as a mentor to counsel and guide the students in his chosen path.

No. of students benefitted

4280

5.7 Details of campus placement

	On campus		Off Campus
Number of Organizations Visited	Number of Students Participated	Number of Students Placed	Number of Students Placed
180	3812	2182	600

5.8 Details of gender sensitization programmes


A Women Empowerment Cell has been set up in the University with the following objectives to:

- offer counseling services for women faculty and students
- organize gender sensitization programmes
- create awareness on the rights of women
- look into sexual discrimination in jobs and career opportunities
- address cases of sexual harassment, if any
- The Cell is headed by a senior professor as its Chairperson with all women members from teaching and non-teaching staff and students. During the last five years, the Cell organized several gender sensitization programmes.

S.No.	Title	Resource person/s	Date	Venue	Target
					group
1	Budding Women	1. Ms. Geetha Srikanth	5 th March	Conference	Girl students
	Entrepreneurs:	Founder, LB Agro	2018	Hall, GIM	of GITAM
	Prospects &	2.Ms. M.Neela Kaumudi,			
	Challenges"	Silver Art Museum			
		3. Ms. N. Priya,			
		Priya's Trendz			
		4. Mrs. A. Hima Bindu,			
		Managing Director			
		Novel Patent Services			
		5. Mrs. K.Deepika,			
		Director, Sagardurga			
		Developers Pvt. Ltd.			
2	Adolescent	Rtd Prof.V.Harilakshmi,	6 th March	GIM seminar	Girl students
	Behavioural and	Department of	2018 in	Hall	of GITAM
	Emotional	Psychology and			
	Problems among	Parapsychology			
	girls and its	College of Arts and			
	psychological	Commerce,			
	Implications	Andhra University			
3	One day workshop	K. Madhu, Department of	7 th March	Mother Teresa	Girl students
	on "Gender	Psychology and	2018 at	Auditorium,	of GITAM
	Related Issues	Parapsychology College		GITAM, VSP	
	among Youth and	of Arts and Commerce,			
	its Psychological	Andhra University			
	Implications"				
4	International	Prof. M S Prasada Rao,	8 th March	Sivaji	Women
	women's day	Vicechancellor, GITAM	2018	Auditorium,	faculty and
	celebrations			VSP	girl students
5	Assertive	Prof.V.Balamohandas,	17th	K R C	Women
	Teaching Skills	Former Vice Chancellor,	March 2018	auditorium	faculty
		Acharya Nagarjuna			
		University			

5.9 Students Activities

5.9.1 No. of students participated in Sports, Games and other events



5.9.2 No. of medals /awards won by students in Sports, Games and other events

Sports : State/ University level	10	National level	02	International level	02
Cultural: State/ University level	02	National level	01	International level	0

5.10 Scholarships and Financial Support

	Number of students	Amount (LAKHS)
Financial support from institution	3754	1359.38
Financial support from government	3	1.59
Financial support from other sources	306	59.37
Number of students who received International/ National recognitions		

5.11 Student organised / initiatives

Fairs	: State/ University level	10	National level	01	International level	
Exhibition	n: State/ University level	05	National level		International level	

19

5.12 No. of social initiatives undertaken by the students

5.13 Major grievances of students (if any) redressed: NIL

Criterion – VI

6. Governance, Leadership and Management

6.1 State the Vision and Mission of the institution

VISION :

To become a global leader in higher education.

MISSION:

To impart futuristic and comprehensive education of global standards with a high sense of discipline and social relevance in a serene and invigorating environment.

6.2 Does the Institution has a management Information System

Yes. The University has developed IMS software in-house to cater to the needs of the University in conducting various activities. The main components of the IMS software consists of a.) Faculty information b.) Student information c.) Dept.Information and d.) Assets information, etc. All the departments have an IQAC representative responsible for data updations.

6.3 Quality improvement strategies adopted by the institution for each of the following:

6.3.1 Curriculum Development

- 1) Senior faculty have been deputed for training on various aspects of curriculum design and development and their expertise is used in the design and development of the curriculum.
- 2) The Board of studies at Post Graduate and Under Graduate levels are constituted with members from industry, expert from research organizations and faculty from other universities.
- 3) Regular interaction meetings are arranged by inviting eminent academicians from IITs/IIMs/ IISc., central universities, etc., for enrichment of the curriculum.

6.3.2 Teaching and Learning

- 1) Academic Monitoring committees to improve the quality of Teaching.
- 2) Using the ICT technologies in classrooms.
- 3) Use of e-learning resources in teaching/learning

6.3.3 Examination and Evaluation

- 1. The permissible limit for plagiarism was reduced from 30% to 10% during the evaluation of Ph.D. thesis.
- 2. The University is uploading the copy of awarded Ph.D. theses into Shodhganga of INFLIBNET.

6.3.4 Research and Development

- 1) Motivating the faculty to apply both for major and minor projects by sensitizing them regularly.
- 2) Organizing lectures from various experts on the contemporary subjects.
- 3) Setting up a central research laboratory to encourage inters disciplinary work.

6.3.5 Library, ICT and physical infrastructure / instrumentation

- 1) The University was accorded with ISO 27001 certification for software management system.
- 2) Creation of video conferencing facility to provide access to the experts.
- 3) Strengthened the in-house computer service centre for providing quick services to the users.
- 4) The campus is Wi-Fi enabled. All the buildings are under the electronic surveillance.
- 5) The University facilitated IP Telephony for administrative communication among three campuses over the internet backbone.

6.3.6 Human Resource Management

The faculty are sponsored to attend various workshops/ conferences/ seminars to enhance their knowledge and skills. The university also regularly organizes conferences, workshops and seminars by inviting eminent personalities from academia and industry on various fields. The University gives various awards viz., Best Teacher Award and Best Research Award with financial benefit to motivate the faculty.

6.3.7 Faculty and Staff recruitment

The University regularly recruits faculty and staff after a thorough review of the requirement for both teaching and non-teaching positions. The University follows the guidelines issued by UGC from time to time for specifying the minimum qualifications, constitution of selection committees, etc. The faculty are selected strictly on the basis of merit following the statutory reservations.

6.3.8 Industry Interaction / Collaboration

The University is having collaboration with many leading industries in and around Visakhapatnam. It has signed nearly 101 MOUs with various research organizations and industrial establishments. The University has several interdisciplinary and multi-disciplinary research projects. The directorate of consultancy, projects and collaboration liaisons with the industry/corporate to identify their needs and connects the faculty for offering solutions.

6.3.9 Admission of Students

The University has an open policy on admission process. Transparent admission schedule is made known to all stakeholders through advertisements in national level newspapers/magazines, University website, participation in educational fairs, posters, etc. Every year, the University conducts a national level online entrance examination for admission into various UG & PG programmes offered by the University. Admissions to all the programmes offered by the University are made on the basis of merit obtained in the entrance examination. For admission to management programmes, however, group discussion and personal interview are also given weightage in assessing the merit and deciding the rank. The weightages given to different components of the admission process are decided in advance and communicated to prospective students. The tests are conducted simultaneously in several centers covering all the regions in the country. The admission policy of the university is clearly laid down and widely circulated. A separate wing viz., Directorate of Admissions has been set up for conducting various entrance tests for different programmes and organizing the counselling process smoothly. The entire admission process ensures transparency. Admission process ensures access and equity considering the applicable norms. Rule of reservation is followed in admissions for SC, ST & Physically challenged students.

6.4. Welfare schemes for

Teaching	Provision of Medical Insurance
	• Free medical facility
Non teaching	Provision of Medical Insurance
	• Free medical facility
Students	Group Insurance
	• Earn while you Learn Scheme

6.5 Total corpus fund generated

30993.56 Lakhs.

6.6 Whether annual financial audit has been done

Yes 🗸 No

6.7 Whether Academic and Administrative Audit (AAA) has been done?

Audit Type	External		Internal		
	Yes/No	Agency	Yes/No	Authority	
Academic	YES	Experts from IIT/IISC	YES	IQAC	
Administrative	YES	Registrar	YES	Registrar	

6.8 Does the University/ Autonomous College declares results within 30 days?

For UG Programmes

/	No	
\checkmark	110	

For PG Programmes

No

No

6.9 What efforts are made by the University/ Autonomous College for Examination Reforms?

The University has made several reforms in the evaluation system. Some of the important reforms are listed below:

Yes

Yes

- Credit based evaluation system has been introduced.
- The weightage for continuous internal assessment is increased to 40%.
- Online examinations are introduced for mid-term examinations.
- Double evaluation for all post graduate programmes and single evaluation for undergraduate programmes is being followed.
- Paper setting is done by external paper setters selected by the Vice-Chancellor from the list of paper setters approved by the concerned Boards of Studies. Spot valuation is introduced in all subjects by involving both internal and external examiners.
- Subject/paper wise Chief Examiners are appointed to monitor Spot Valuation process.
- Payment of examination fee and submission of examination applications, preparation of gallies, hall tickets, scanning of bar coded answer books, online transfer of continuous

evaluation marks, processing and tabulation of results, printing of Grade Cards and Provisional Certificate cum Memorandum of Grades (PCMG), etc., are all computerized.

• All Certificates are issued on pre-printed stationery with several security features such as Penetrating Ink, HR Border, UV Printing, Rainbow Printing, Water Mark, COPY Pantograph, Micro Line, Nano Printing, Opaque Text, Endorsement Number, Gold Foil, A4 Size on 110 GSM Luc Key parchment paper, A4 Size on 230 GSM Textured Paper.

As a result of several of these reforms, the evaluation process has been streamlined and made foolproof.

6.10 What efforts are made by the University to promote autonomy in the affiliated/constituent colleges?

Not Applicable

6.11 Activities and support from the Alumni Association

The University encourage institutions to conduct Alumni meets every year and is done on a regular basis to exchange the ideas in curriculum, research and other activities.

6.12 Activities and support from the Parent – Teacher Association

The university regularly organizes parent teacher meet to know the requirements of the students and to address their grievances. Parents share their views for the growth of the university in the form of suggestions.

6.13 Development programmes for support staff

The University deputes the supporting staff to skill development programmes organized by the Centre for Learning and Sustainability and other reputed organizations. Every year the University honours the Best Supporting Staff by giving them an award and cash prize.

6.14 Initiatives taken by the institution to make the campus eco-friendly

- ✓ GITAM University is well known for its ambient environment with lush green lawns and trees.
- ✓ A separate horticulture dept. was established to nourish the plants, and trees and to protect the environment.
- ✓ The university has installed DEWATS facility for waste management.
- ✓ Bio-medical waste is handed over to govt.-approved agency.
- ✓ Green audit is conducted every year to take suitable measures to maintain the campus in an ecofriendly manner.
- ✓ The University installed CFC lamps and the reflector fittings in all the buildings. Steady switchover to LED lights is progressing.
- ✓ The University accorded with ISO 14001 certification on Environmental Management System

Criterion – VII

7. Innovations and Best Practices

7.1 Innovations introduced during this academic year which have created a positive impact on the functioning of the institution. Give details.

Eco-Friendly Campus:

The University maintains Eco-friendly Campuses through Energy Conservation: Installation of 3 Mega Watt solar power panels, Water Harvesting, Carbon Neutrality, proper disposal of Organic waste and Inorganic waste generated at Hostels. UI Green metric Ranking organization ranked GITAM at 415 at International level. The University conducts green audit through certified green auditors for the campus. The Indian Green Building Council (IGBC) student chapter has been functioning actively with aim of imparting knowledge on various aspects of eco-friendly buildings and promotes the green building message.

Online learning through MOOCS: The faculty and students are encouraged to register for NPTEL courses, Udacity etc. A good number of students got certifications, which helped them in selecting better career path. The University is in the process giving grade equivalency for the students who does these courses.

Incubation Centres: The University has set up incubation centres to foster entrepreneurial skills among students. The Centres extend support by providing necessary facilities, mentorship, investment support, and a platform to interact with experts from the industry. Around 15 start ups in the areas of manufacturing, web-designing, mobile apps development, food technology, etc., had their origin in these incubation centres.

Skill Development Centers: The university further strengthened the existing skill development centers with addition of new Centres of Excellence namely: Cyber Security Lab, RedHat Linux Certification and CM Skill Development Centre by Andhra Pradesh State Skill Development Centre.

7.2 Provide the Action Taken Report (ATR) based on the plan of action decided upon at the beginning of the year

The University started PG program M.Tech. (Cyber Forensics and Information Security) and M.Sc.(Data Science) to cater to the needs of the present industry.

The School of Gandhian studies started a new program MA (English) and certificate courses in Indian and Foreign languages.

The GITAM Institute of Management in collaboration with FinTech academy started MBA

7.3 Give two Best Practices of the institution (please see the format in the NAAC Self-study Manuals)

Best Practice-1: Promoting Research Culture

- Objectives of the Practice:
 - To enrich the passion among faculty and students in research.
 - To develop networking between the University and research institutes of repute.
 - To develop research centres for undertaking contemporary research.

> The Practice

- Research projects
 - MoU with BARC in the areas of
 - environmental impact analysis
 - National environmental gamma radiation monitoring.
- Good number of publications in thrust areas
- Focused on multi-disciplinary research.
- starter research grant
- Science Activity Centre
- Incubation centres

Best Practice-2: Open Source Initiative

> Objectives of the Practice:

- To encourage the use of open source software's
- To promote open source culture among the student community
- To offer for free redistribution
- To make software License Technology-Neutral

> The Practice

- G-Learn (moodle) framework for teaching-learning process
- 100% course outlines and attendance
- Open Source Computer Labs
- GITAM Blogs
- Cloud Computing
- Cluster Computing

7.4 Contribution to environmental awareness / protection

The following initiatives are taken by the University to promote eco-friendly campuses:

- For energy conservation, buildings are designed and constructed to achieve good ventilation and glare-free natural light; a dedicated 33 KV line of APEPDCL is installed to minimise power outages; remote tap changeover control units are installed at entry points for voltage regulation; automatic power factor control units are installed for controlling surges in current; CFL and reflector fittings are installed; green compliant and energy saving motors are used; star-rated electrical appliances and variable refrigerant flow type air-conditioning units are installed and best quality cabling and switchgears are used to reduce faults, voltage losses and heat losses.
- For harnessing renewable energy sources, solar hot water systems, solar photovoltaic (SPV) power generators, SPV powered LED lights and solar pumps are installed. The complete steam

and hot water requirements of hostels and guest houses are being met by roof-top solar hot water systems. A zero-energy-demand sewage treatment plant is functioning in the medical campus at Visakhapatnam, treating 100% of the sewage and sullage generated in the hospital. A pilot wind-turbine electricity generating module is under development while a bio-mass unit and modules of Eco Hot generators are under implementation at Hyderabad Campus.

- For water harvesting, contour bunds, soak pits, check dams, recycling of effluents from sewage treatment plants are constructed. Some of the parks are maintained at a low topography, bounded by roads at a higher level, thereby enabling macro-percolation during the rainy season. These fairly wet zones are bird-friendly, also acting as habitats for minor animals, lending a helping hand in maintaining the flora & fauna.
- For minimizing greenhouse gases, efforts are being made to maintain the six greenhouse gases viz., carbon dioxide (CO2), methane (CH4), nitrous oxide (N2O), hydrofluorocarbons (HFCs), perfluorocarbons (PFCs) and sulphur hexafluoride (SF6) at the minimum levels as specified by the Kyoto Protocol.
- For achieving carbon neutrality, extensive plantation is undertaken to ensure a green cover that continuously consumes the atmospheric carbon dioxide. Care is also being taken to ensure that only legally acceptable refrigerant types are used and vehicular pollution is minimised by encouraging the use of public transport. Further use of firewood and other solid fuels, in raw or pellet form, is prohibited within the campuses and care is taken to dispose of effluents in safe and acceptable ways.
- For extensive plantation, stretches of land are earmarked for plantation which includes shrubs, flowering beds and plantations of usufruct value; a variety of trees like artocarpus, mangifera, anacardium, pongamia, azardichta, ficus and syzium which are known for their high wood density and consequent enhanced carbon sequestration potential, are extensively grown; water consumption is minimized; use of artificial fertilizers and pesticides are avoided; drip irrigation and sprinkler watering are used wherever feasible; an eco-friendly bio-pesticide "GITAM Trishul" has been developed and supplied free of cost to the farmers; natural composting of plant litter is made mandatory within the campuses.
- For safe waste & solid disposal, all biodegradable waste is being composted; metallic and plastic waste is being handed over to approved recyclers; paper wastes, especially old papers, are sent to pulp manufacturers and bio-medical waste is handed over to govt.-approved agency.
- For wastewater handling, sewage and sullage are being treated ensuring that the solid by-product is used as manure and most of the liquid water is used for horticulture.
- For hazardous waste management, laboratory chemicals and biomedical wastes are disposed of as per standard procedures; dry powder, ABC and CO2 type portable fire extinguishers are used; all statutory licenses and permissions are obtained from the Pollution Control Boards and the Ministry of Environment and Forests.
- For e-waste management, electronic waste comprising hardware of condemned and discarded computers, laboratory instruments and the like are being handed over to agencies approved by the Pollution Control Boards.

Yes

7.5 Whether environmental audit was conducted?

\checkmark	No
--------------	----

7.6 Any other relevant information the institution wishes to add. (for example SWOT Analysis)

8. Plans of institution for next year

- To initiate UG 3 years course in Biotechnology, Maths and Physical Sciences ٠
- ٠ To initiate a course with industry collaboration for UG/PG students
- To start architecture programme in off campuses. .

٠

Signature of the Coordinator, IQAC

Name Dr. P.V. NAGESWARA RAD Name Prob. K. SIVA RAMA KRISHNA

Lag

39 31 2

Signature of the Chairperson, IQAC

VIGE-CHANCES Candhi Institute of Technology and Management Garage (Deemed to be University) *** VISAKHAPATNAM-530 045

k